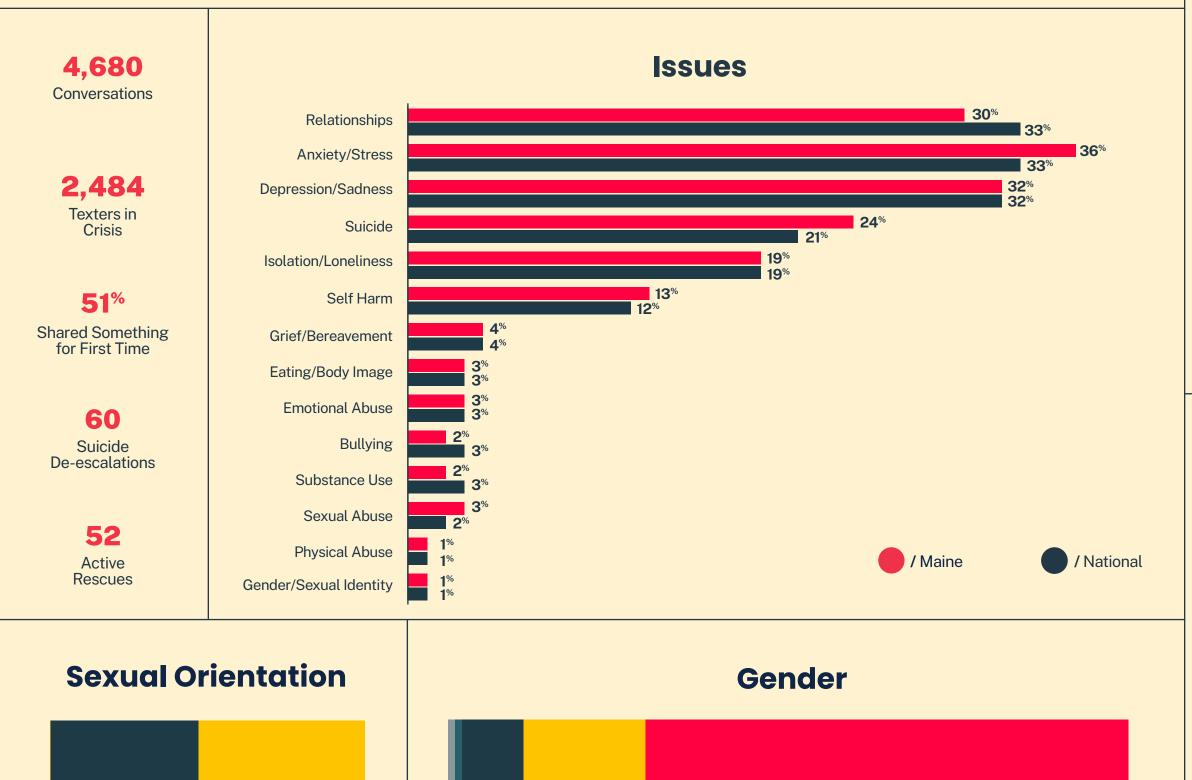
CRISIS TEXT LINE

• / 47[%] Heterosexual





* State was estimated using area codes, which is approximately 70% accurate based on historical data. All demographic data is based on the voluntary post-conversation survey that approximately 21% of texters complete. Please note that the total percentages in the race, gender, and sexuality charts will not add up to a 100% because texters might identify with multiple identities.

/ 1[%] Genderqueer

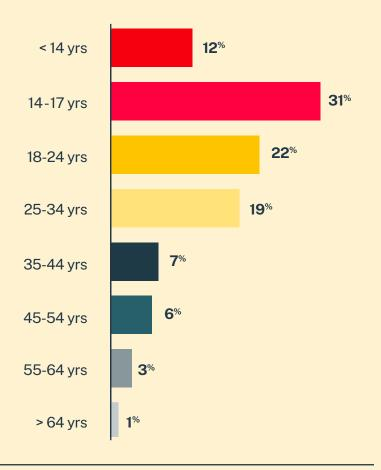
• / 1[%] Agender

• / **9**[%] Trans

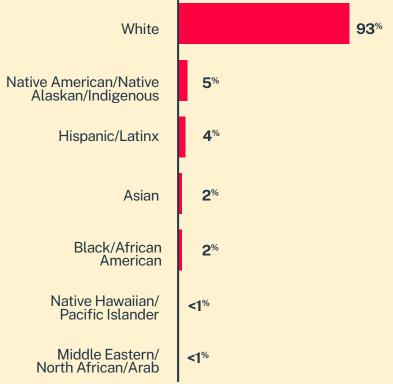
/ 18[%] Boys+Men

/ 53% LGBTQ+





Race/Ethnicity



• / **71**[%] Girls+Women